





Mastery Schools of Camden Excellence. No Excuses.





2015-16 PARCC RESULTS SUMMARY

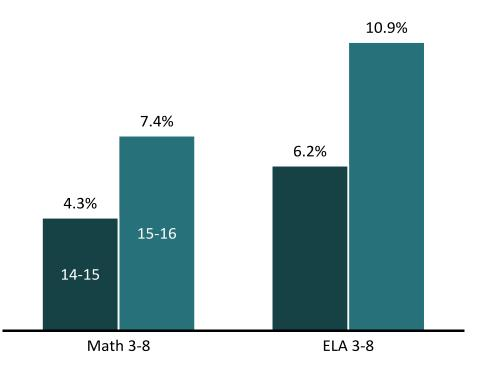
September 21, 2016

Agenda

- 1. Camden City School District
- 2. Renaissance Schools
 - a. Mastery Schools of Camden
 - b. KIPP NJ
 - c. Camden Prep
- 3. Guest Speakers

The results of the District show promising gains, but there remains a lot of work to do.

District Only, Grades 3-8



Overall, the District had over 120 more proficient students in math and nearly 250 more in English language arts.

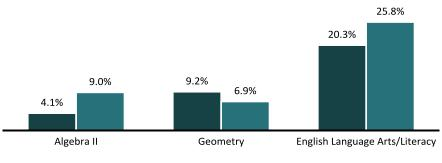
CCSD: College and Career Readiness

PARCC is currently one way high school students can meet their graduation requirement. Some students are meeting the bar, and with support more students will get there.

15-16 State Average: 67%

15-16 State Average: 58%

15-16 State Average: 44%



HS Students Scoring at 3 or Above

CCSD: Next Steps

District teachers and administrators are focused on building on this progress and improving performance.

Here are a few major focal points of this instructional work for 2015-16:

- 1. Adding operational support
- 2. Providing earlier literacy interventions
- 3. Training teachers and principals

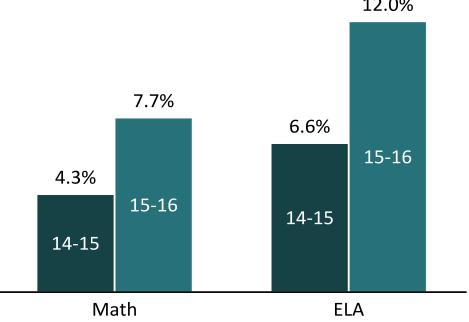
Agenda

- 1. Camden City School District
- 2. Renaissance Schools
 - a. Mastery Schools of Camden
 - b. KIPP NJ
 - c. Camden Prep
- 3. Guest Speakers

CCSD and Renaissance Partners: Combined Proficiency Results

When taken together, the results of the District and its renaissance partners show promising gains, but there remains a lot of work to do.

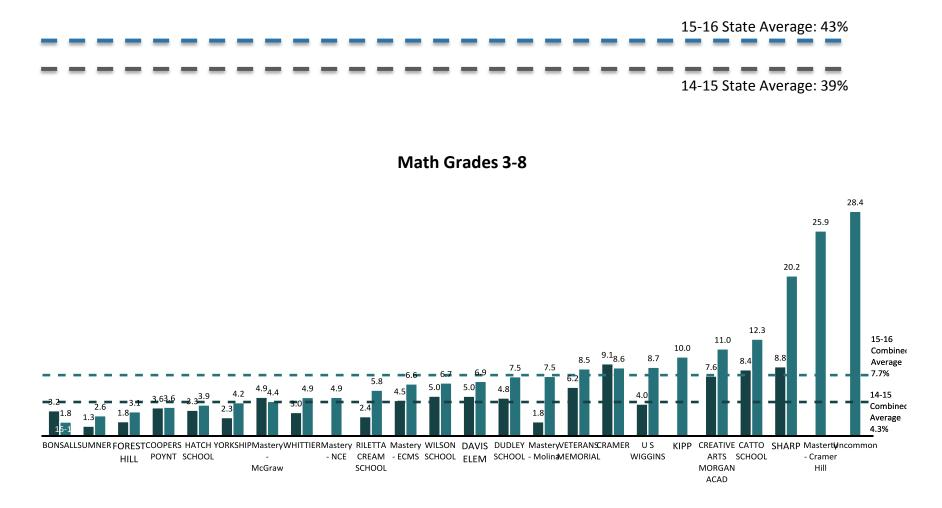
District and Renaissance Together, Grades 3-8



12.0%

CCSD: Proficiency: K-8 school-level change


There was widespread improvement in math, and collectively we have a long way still to go.



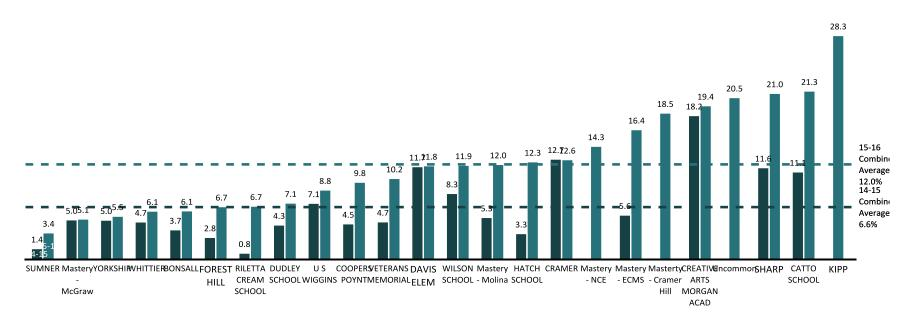
14-15 15-16

CCSD: Proficiency: K-8 school-level change

There was widespread improvement in ELA, too, and we also have a long way still to go here.



ELA Grades 3-8

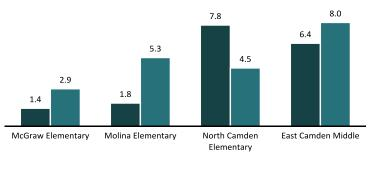


14-15 15-16

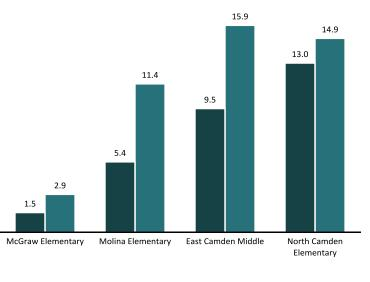
Looking at the same students, year over year can provide a better measure of progress.

MATH – Same students

ELA – Same students



■ 14-15 District and Mastery ■ 15-16 Mastery



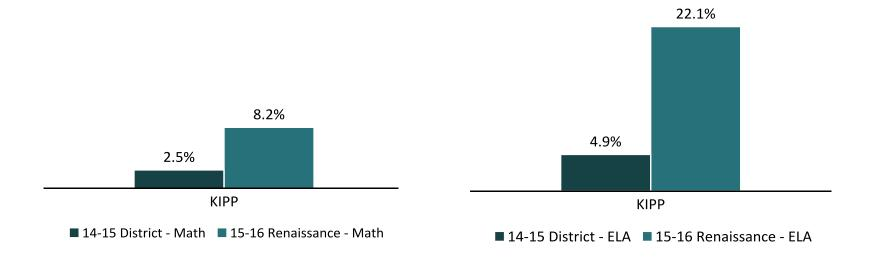
14-15District and Mastery 15-16 Mastery

* 377 Mastery students took the math exam, and 375 Mastery students took the ELA exam.

Looking at the same students, year over year can provide a better measure of progress.

MATH – Same students

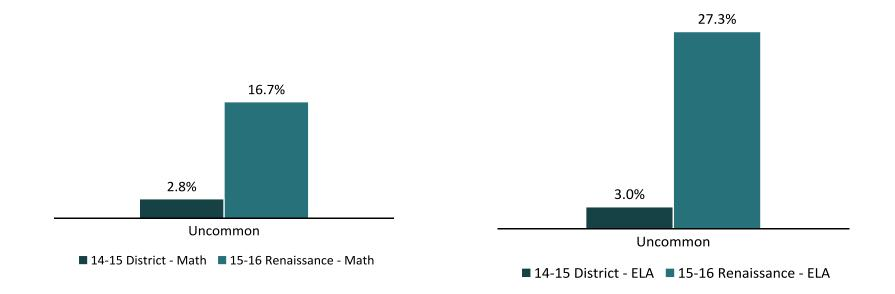
ELA – Same students



Looking at the same students, year over year can provide a better measure of progress.

MATH – Same students

ELA – Same students



Agenda

- 1. Camden City School District
- 2. Renaissance Schools
 - a. Mastery Schools of Camden
 - b. KIPP NJ
 - c. Camden Prep

3. Guest Speakers

Moving in the right direction

Thanks to leadership from Mayor and Board, Camden public schools are moving in the right direction.







